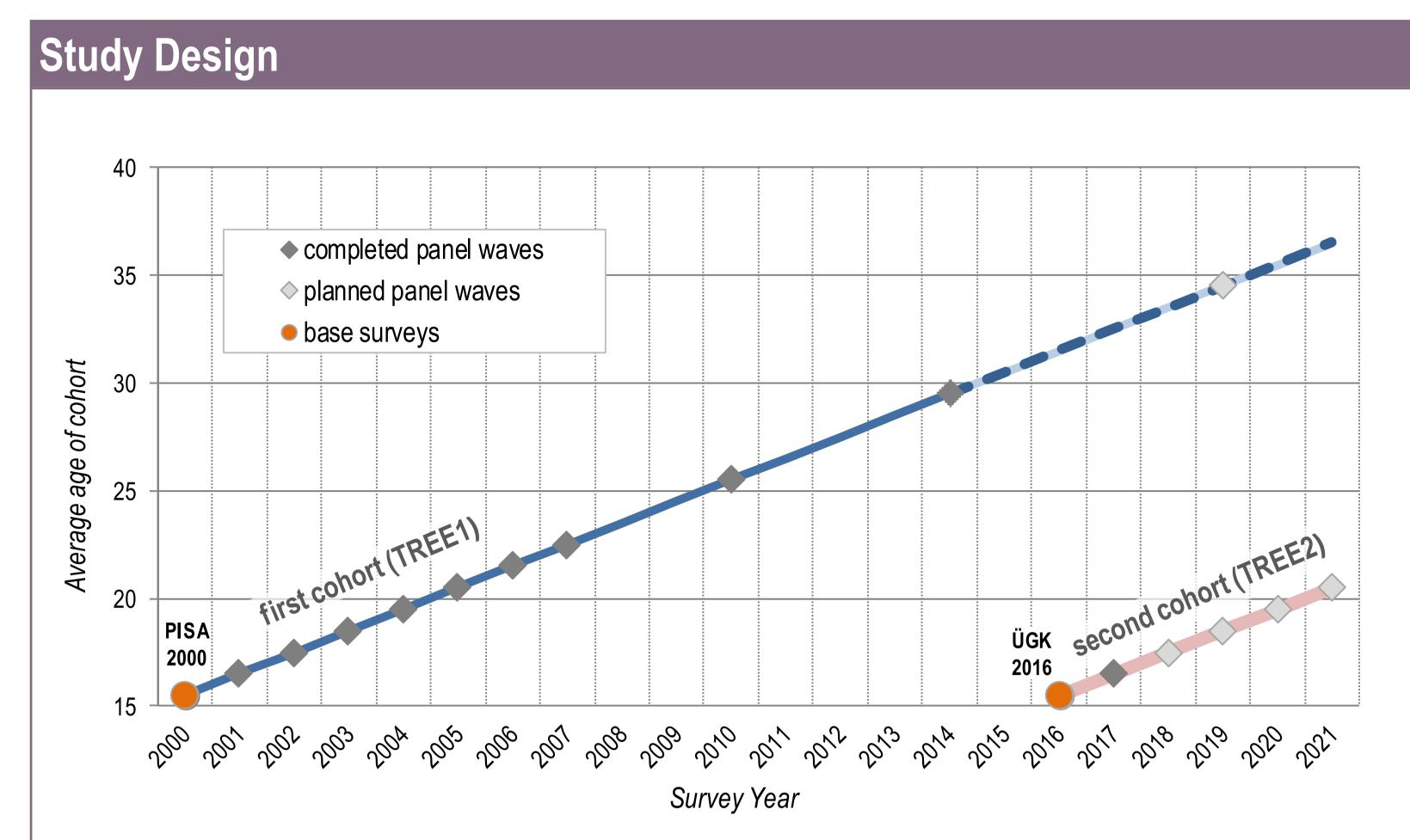


# Transitions from Education to Employment (TREE)



UNIVERSITÄT



### TREE...

- ...is a prospective longitudinal **multi-cohort** study: (so far) two compulsory school leavers' cohorts, 16 years apart (2000 and 2016) are being followed up, allowing for cohort comparisons;
- ...is a **multi-disciplinary** study: design and survey instruments take into account research interests of sociology, economics, educational sciences, psychology, public health and other fields of research;
- ...is a **multi-user** study: the study is designed as a social science data infrastructure serving the scientific community at large. Scientific use files of all data can be easily accessed online and downloaded free of charge;
- ...has developed a **multi-mode** survey design combining complex dependent CATI interviewing and written questionnaire elements.

	Starting Year	Baseline survey	No. of follow-up survey waves carried out to date	Sample size at 1st follow-up survey wave (T1)	Sample size at last follow-up survey wave	Next survey wave
1st cohort	2000	PISA 2000	9 (2001-2014)	6.343	3.143 (T9; 50% of 1st)	2019
2nd cohort	2016	National Math Test (ÜGK/COFO)	1 (2017)	≈7.700		2018

# The TREE "tree" and what it tells us about transitions in Switzerland (1st cohort, 2000 – 2014)

#### POSTCOMPULSORY EDUCATION AND EMPLOYMENT PATHWAYS 2000-2014

NET = Not in education or training

IS = Intermediate solutions

EAWD = Economically active without upper sec. diploma

NEET = Neither economically active nor in education or training

VET = Vocational education and training

GE = General education

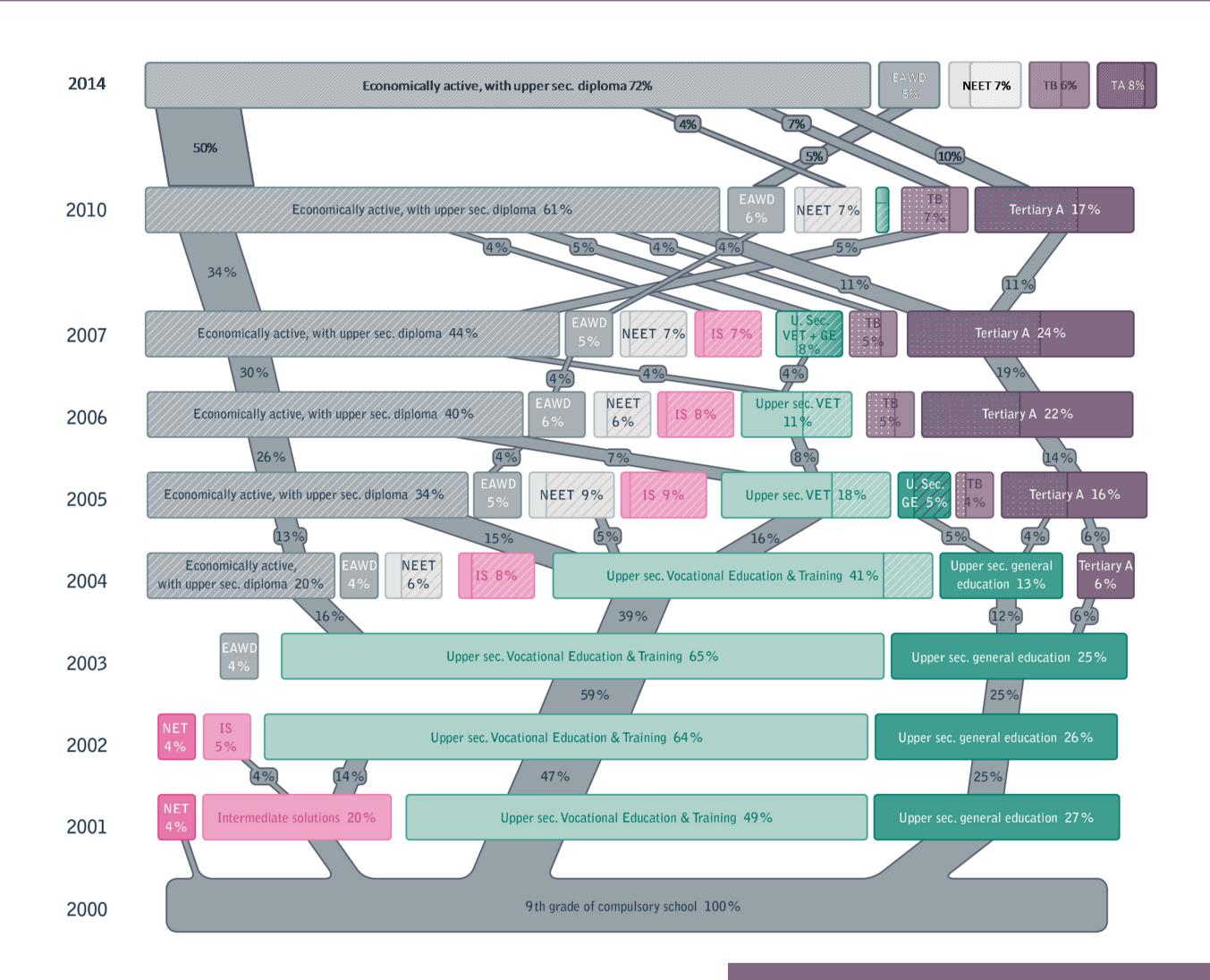
Tertiary A = Universities and Universities of Applied Sciences

TB = Tertiary B = other postsecondary education and training

Both enrolled in education/training and gainfully employed

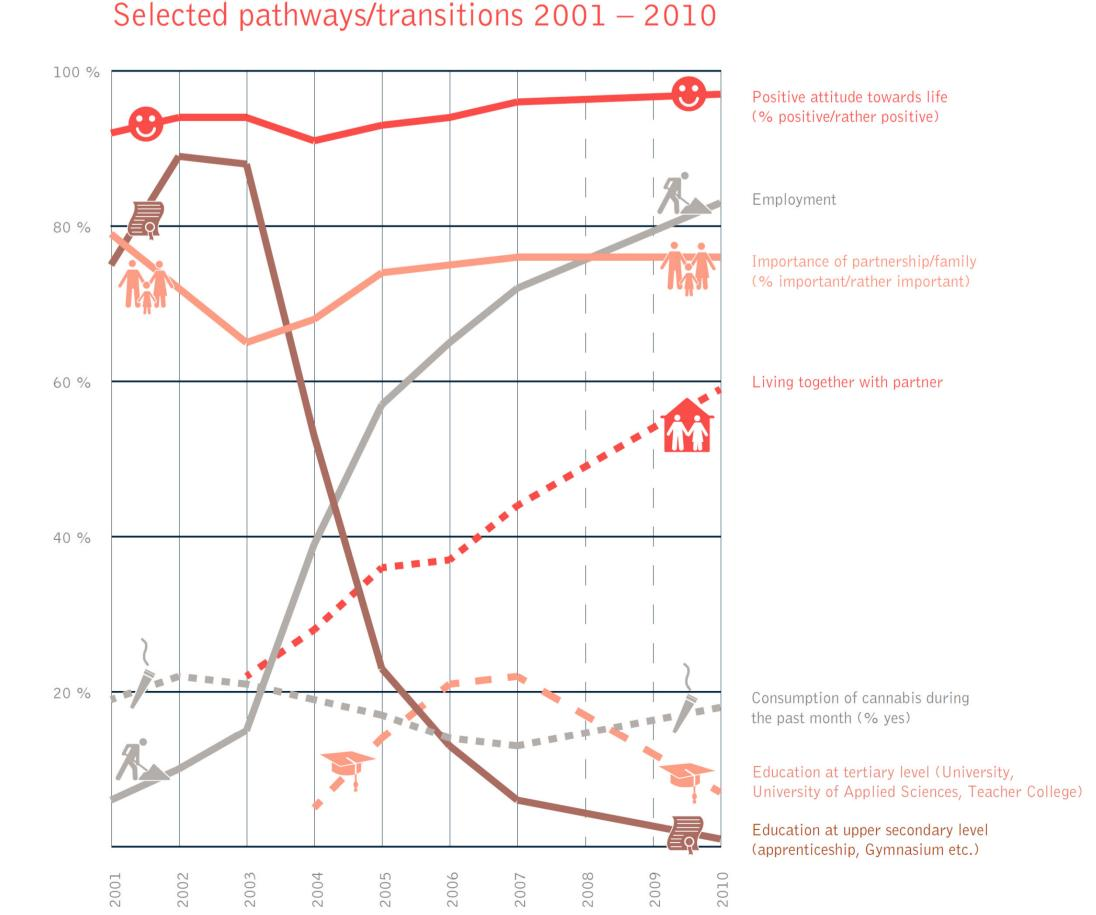
The sum of the horizontal bars can differ from 100% due to rounding errors and omission of groups smaller than 4 cohort percent.

The vertical bars, symbolising the tree's branches, represent the major pathways from one year of observation to the next. They are (also) proportional to the percentages of the cohort to be found on that pathway, i.e. the thicker the branch, the higher the part of the cohort concerned. Pathways representing groups of less than 4 cohort percent have not been visualised in order to keep the graph readable.



- Predominance of VET (vocational education and training) and low percentage of general education at upper secondary level;
- Substantial proportion of youth who fail to access upper sec. programmes directly after 9th grade (intermediate solutions);
- Negligible permeability between VET and general education programmes;
- Early, but strongly graded education-to-work transitions from VET programmes;
- Relatively low proportions of tertiary level enrolment;
- Relatively high proportion of gainfully employed young adults in 2014 (at approx. age 30);
- Low proportion of NEETs (youth neither in employment nor in education or training).

## Solocted nathways/transitions 2001 2010



# Did you know...

- ...that to date almost 300 researchers in Switzerland and abroad have analysed the available TREE data?
- ...that the TREE data can be obtained online, easily and free of charge, at the Swiss centre of expertise in the social sciences (FORS) (<a href="https://forsbase.unil.ch/project/study-public-overview/13949/0/">https://forsbase.unil.ch/project/study-public-overview/13949/0/</a>)?
- ... that to date more than 200 publications based on TREE data analyses are available, many of them online on our comprehensive quadrilingual (English, German, French and Italian) study website www.tree.unibe.ch?

## **Further reading**

- Scharenberg, K., Hupka-Brunner, S., Meyer, T., Bergman, M. M. (Eds.) (2016). Transitions in Youth and Young Adulthood: Results from the Swiss TREE Panel. Volume 2. Zurich: Seismo.
- Scharenberg, K., Rudin, M., Müller, B., Meyer, T. & Hupka-Brunner, S. (2014). Education Pathways from Compulsory School to Young Adulthood: The First Ten Years. Results of the Swiss panel survey TREE, part I. Basel: TREE.
- TREE (2016): Concepts and Scales. Survey waves 1 to 9, 2001-2015. Berne: TREE.
- TREE (2016): Documentation on the first TREE cohort (TREE1), 2000–2016. Bern: TREE.

Team (from left to right)
Prof Dr Rolf Becker, co-investigator
Prof Dr Ben Jann, principal investigator
Dr Stefan Sacchi, senior researcher
Christina von Rotz, head of data management
Maarten Koomen, scientific collaborator data management
Dr Barbara Müller, head of survey management (above)
Fiona Müller, student assistant (below)

(continued)
Alfredo Ruppert, student assistant
Dr Sandra Hupka-Brunner, co-head of project
David Baumann, student assistant
Filip Malesevic, student assistant
Thomas Meyer, co-head of project
Prof Dr Christian Imdorf, co-investigator

not on the photo: Andrés Gomensoro, Dr Dominique Oesch (scientific collaborators), Barbara Wilhelmi (student assistant)